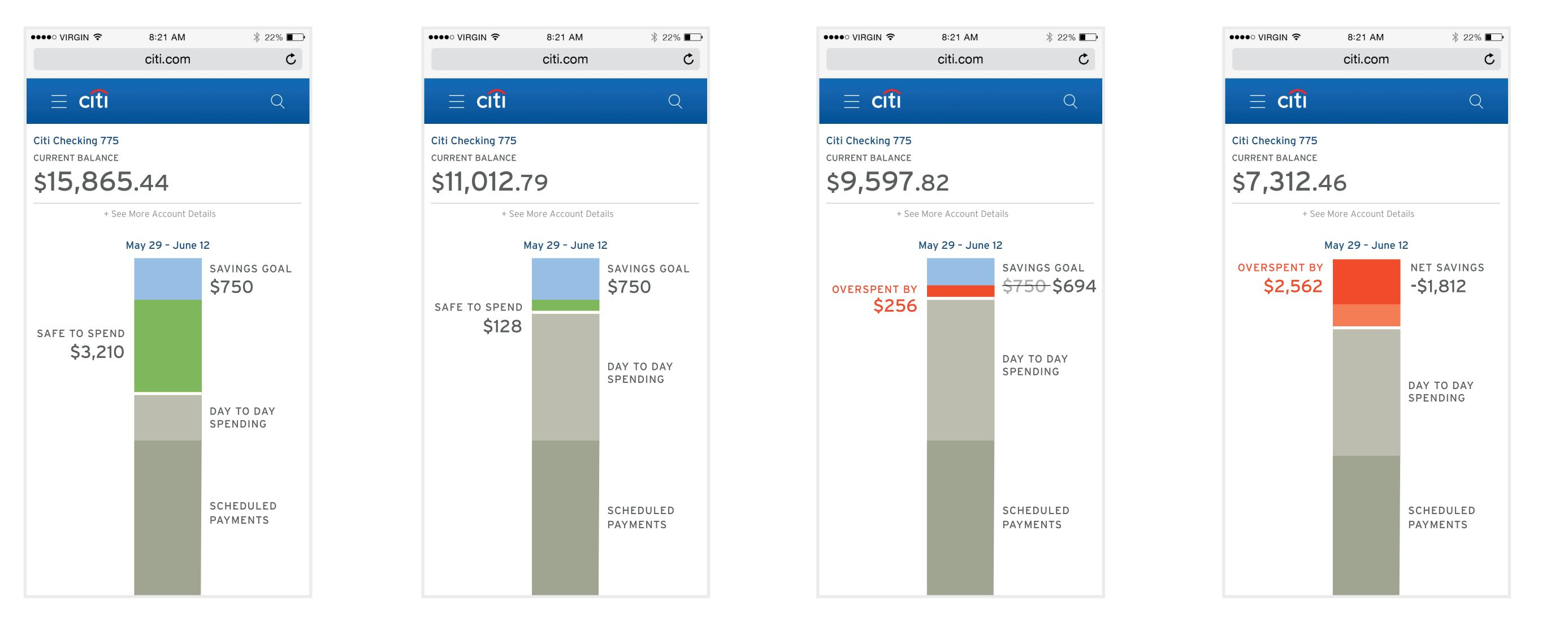
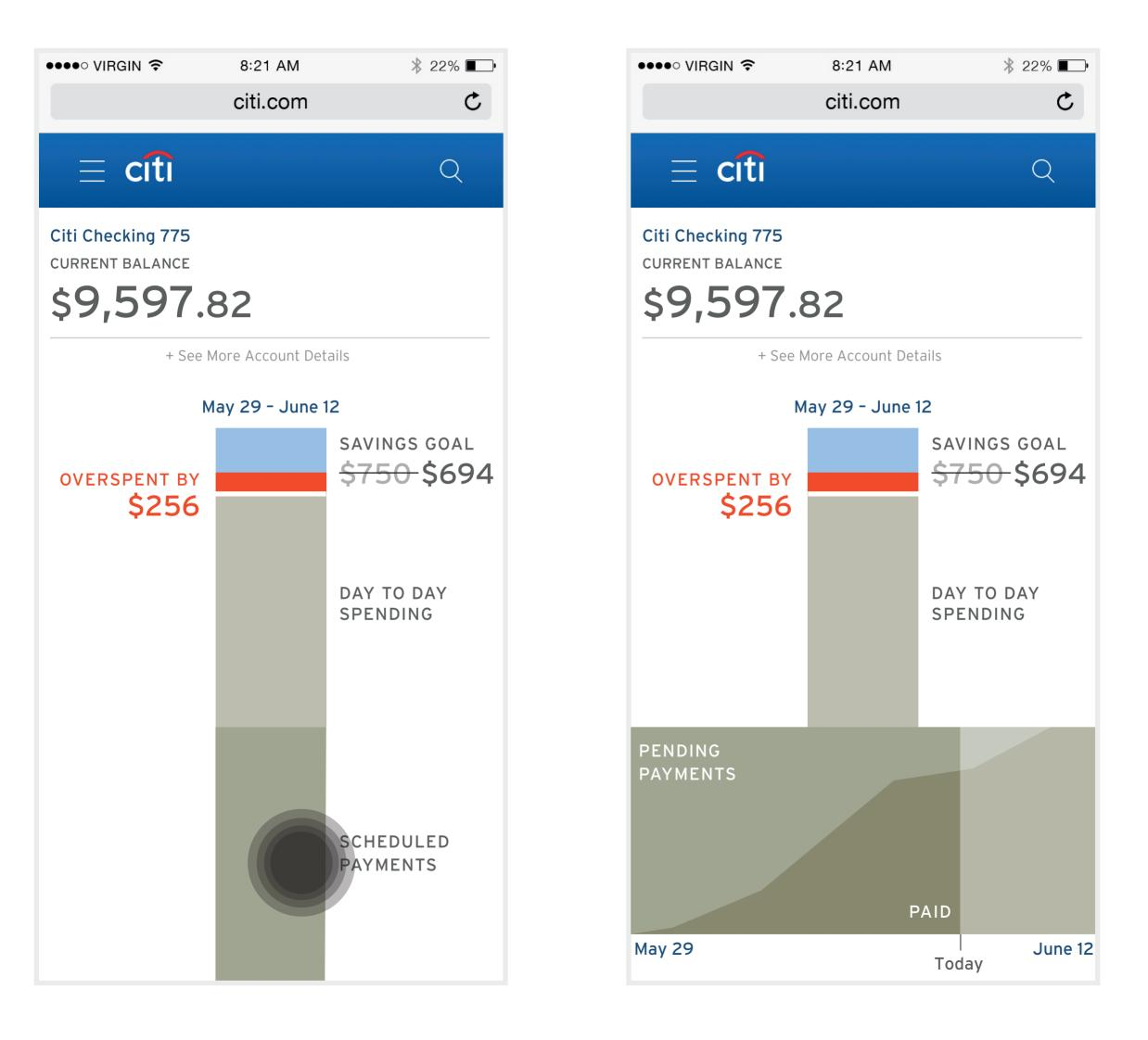
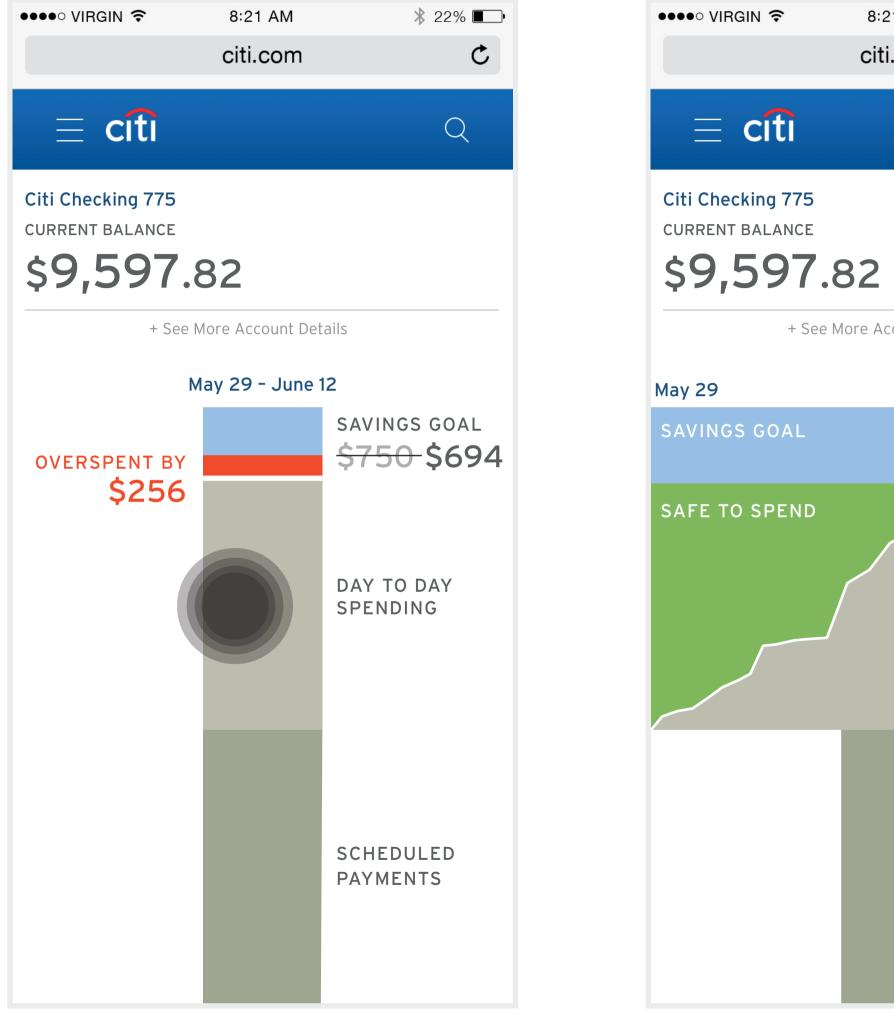


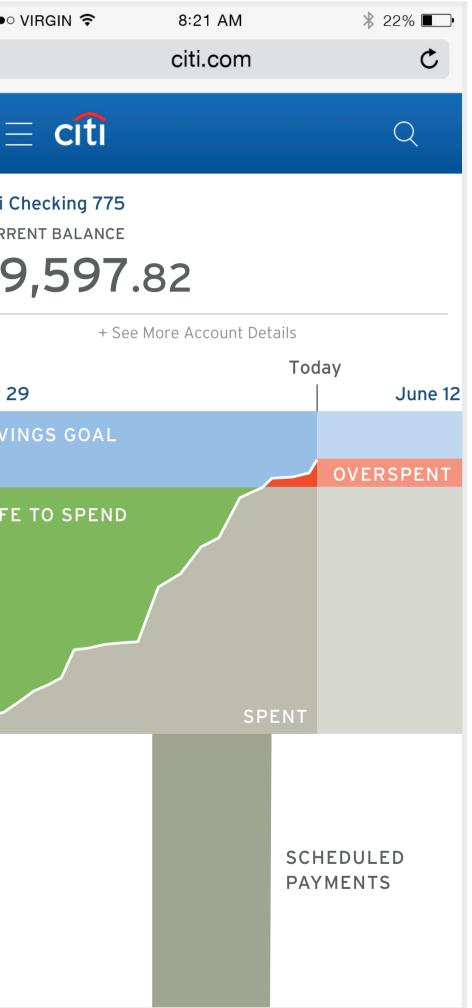
●●●●○ VIRGIN 🗢	8:21 AM	∦ 22% 💷∙
	citi.com	C
$\equiv citi$		Q
Citi Checking 775 CURRENT BALANCE		
\$15,865	.44	
+ See N	lore Account Deta	ils
May 29 - Jur	ne 12	
\$750	SET TO SAVE	
POO	CKET MONEY	
\$3,210		safe to spend
\$512		spent so far
	SCHEDULED PAYMENTS	
\$6,543		

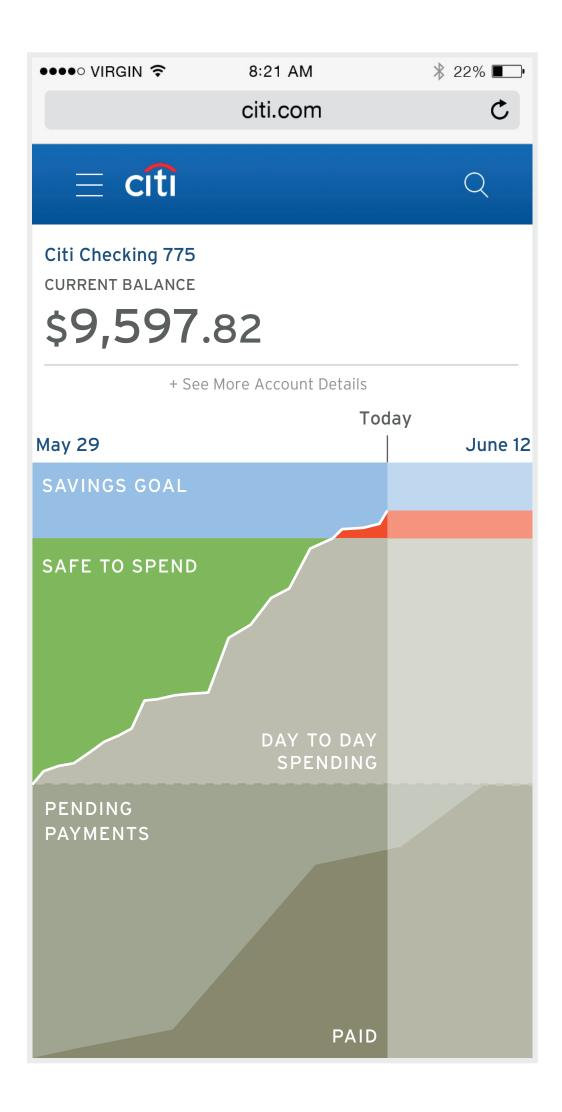
●●●●○ VIRGIN 夺	8:21 AM	∦ 22% 🔳
	citi.com	C
$\equiv citi$		Q
Citi Checking 775 CURRENT BALANCE \$15,865	.44	
+ See N	lore Account Det	ails
	May 29 - June	e 12
\$750		SET TO SAVE
\$3,210		POCKET MONEY
		safe to spend
\$512		spent so far
\$6,543		SCHEDULED PAYMENTS





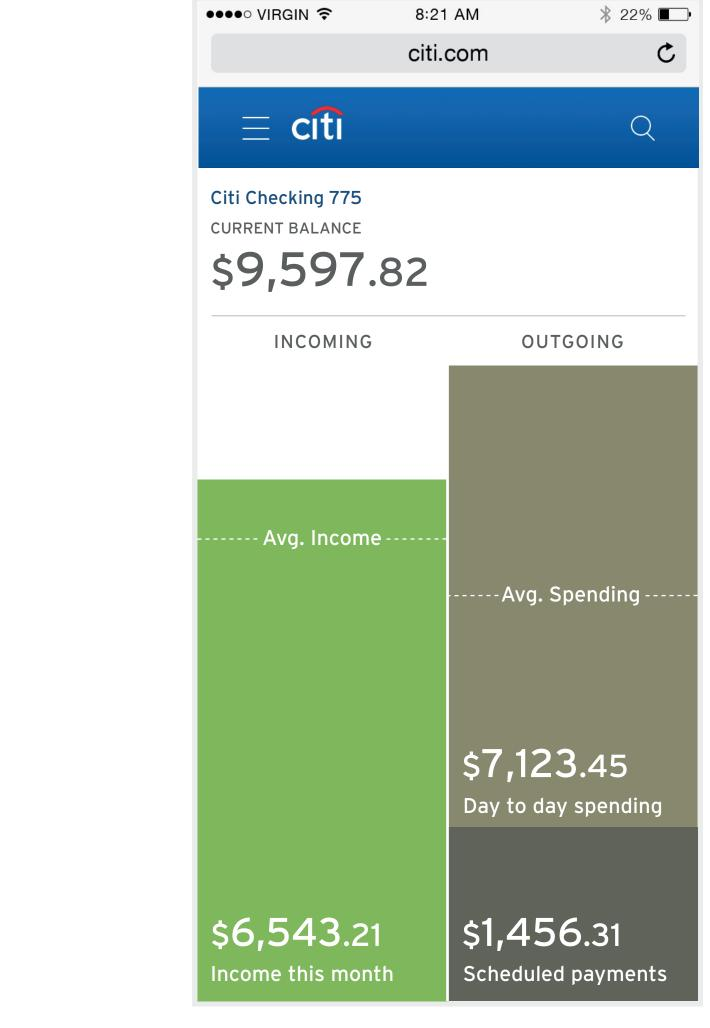






●●●●○ VIRGIN 🗢 🛛 🗧	3:21 AM	≱ 22% 🔳	•••
С	iti.com	C	
$\equiv citi$		Q	
Citi Checking 775 CURRENT BALANCE			Cit cur
\$9,597.82	2		\$
INCOMING	OUTGOI	NG	
Avg. Income	Avg. Spen	ding	
	\$ 2,321.0 Day to day sp		
\$6,543.21 Income this month	\$1,456.3 Scheduled pay		No

●●●●○ VIRGIN 훅	8:21 AM citi.com	₿ 22%
	Citi.Com	U
$\equiv citi$		Q
Citi Checking 775 CURRENT BALANCE \$9,597.	82	
INCOMING		UTGOING
	Avo	g. Spending
		8 21. 09
		day spending 56.31
No income this m	onth Schedu	lled payments



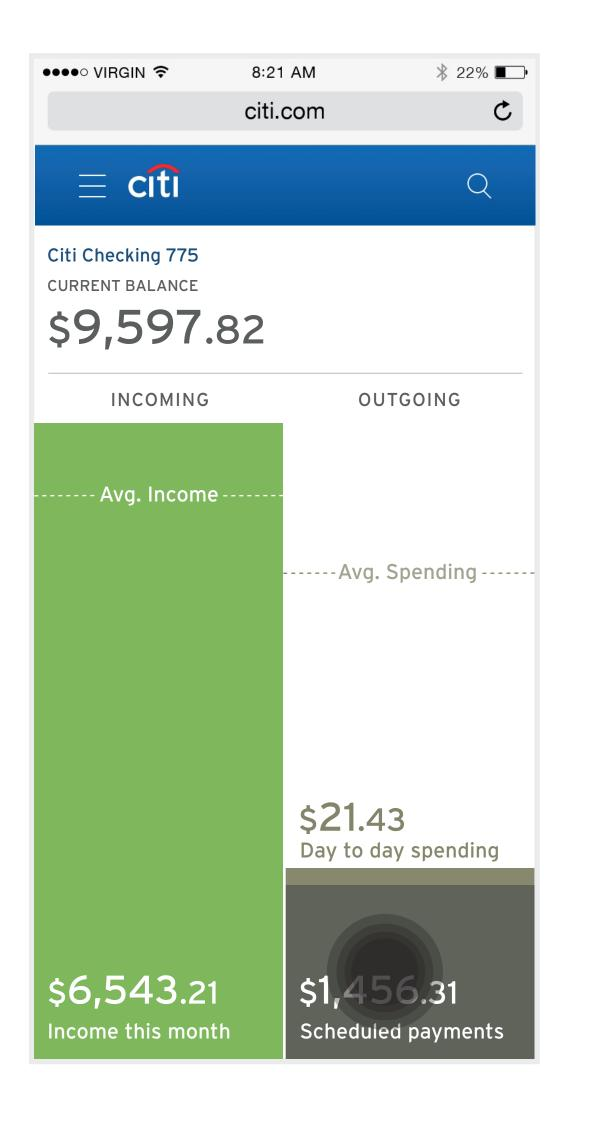
●●●●○ VIRGIN 🗢	8:21 AM	∦ 22% 💷∙
	citi.com	C
$\equiv citi$		Q
Citi Checking 775 CURRENT BALANCE \$9,597.82	2	
INCOMING	OU	TGOING
Avg. Income	Avg.	Spending
	\$21.4 Day to da	3 ay spending
\$6,543.21 Income this month	\$1,45 Schedule	6.31 d payments



●●●●○ VIRGIN 🗢	8:21 AM citi.com	* 22% ••• •
\equiv citi		Q
Citi Checking 775 CURRENT BALANCE \$9,597	.82	
INCOMING		OUTGOING
Avg. Incom		pending
		spending
\$6,543.2 Income this mon		6.31 a payments



●●●●○ VIRGIN 🗢	8:21 AM	*	22% 🔳
	citi.com	P	Č.
	Citi.com		U
$\equiv citi$			Q
Citi Checking 775			
CURRENT BALANCE			
\$9,597.	82		
	INCOME		×
25 29	7 12	26	
	NE		
26 JUNE			
PAYROLL		\$6,172	2.43
12 JUNE		\$6,17	2 /1
PAYROLL		Ş 0 ,17	८. 41
7 JUNE ATM DEPOSIT		\$20	0.13
29 MAY			•
PAYROLL		\$6,172	2 .43
25 MAY TRANSFER FROM S		510,000	$) \cap O$



●●●●○ VIRGIN 夺	8:21 AM citi.com	¥ 22% 🖬
$\equiv citi$		Q
Citi Checking 775 CURRENT BALANCE \$9,597.8	32	
INCOMING		OUTGOING
Avg. Income		
\$6,543.2	\$1,4	156. 31
Income this mon		fuled payments

